## **Galileo Family Comet Pendant Series**

We reserve the right to revise the design or components of any product without notice.

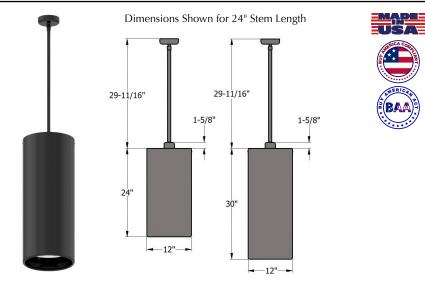
CATALOG #	TYPE
PROJECT/LOCATION	
APPROVED BY	

#### SPECIFICATIONS -

Indoor

- CYLINDER 14 gauge (0.064") thick rolled and welded aluminum.
- DRIVER Universal Volt (120-277v) electronic driver with standard 0-10VDC dimming.
- FINISH Corrosion and Weather resistant, extremely durable pre-treated oven baked polyester powder.
- MOUNTING 36" stem is standard. Swivel and Static canopies as well as Rapid Mount options are available. See Page 2 for details.
- COMPLIANCE Built to comply with U.S. and Canadian safety standards - Suitable for indoor dry locations.

Galileo Pendants are fully customizable. Consult factory for options not shown.



ORDERING INFO -

	Series	Size	Mounting	Center Wattage	UP/DN Wattage	CCT	CRI	Voltage	Control Scenario	Finish	Top/Bottom Lensing	Options	
<b>ORDERING GUIDE:</b>	COP			N/A									

#### **SERIES**

COP = Comet Pendant

#### SIZE

XL1 = 24''

 $\textbf{XL2} \ = \ 30''$ 

#### MOUNTING @

**ST24** = 24" Stem (1/2" Dia.) w/ Static Canopy

**ST(XX)** = Custom Stem Length (**Specify**) w/ Static Canopy

SW24 = 24" Stem (1/2" Dia.) w/ Swivel Canopy

SW(XX) = Custom Stem Length (Specify) w/ Swivel Canopy

**CLSM** = Cluster Mounting (Consult Factory)

#### **DOWNLIGHT WATTAGE (Required)**

**DN10** = LED Downlight 10 Watt

**DN15** = LED Downlight 15 Watt

**DN20** = LED Downlight 20 Watt

#### **UPLIGHT WATTAGE (Optional)**

UP10 = LED Uplight 10 Watt

**UP15** = LED Uplight 15 Watt

#### **COLOR TEMPERATURE (CCT)**

 $3K = \pm 3000K$  range LED

35K = ±3500K range LED

**4K** = ±4000K range LED **5K** = ±5000K range LED

#### **COLOR RENDERING INDEX (CRI)**

**80CRI** = 80 Color Rendering Index (STANDARD)

90CRI = 90 Color Rendering Index (Not Available for 5K)

UNV = Universal Volt (120-277v) Driver

#### CONTROL SCENARIO 6

1D = Downlight Only

**1UD** =Uplight / Downlight - Single Control

**2UD** = Uplight / Downlight - Separate Control

#### STANDARD FINISH

BK = Black Finish

**BZ** = Bronze Finish

PNA = Painted Natural Aluminum SGR = Silver Gray

WH = White Finish

#### PREMIUM UPCHARGE FINISH

CC = Custom Color (Visit www.ralcolor.com)
— Provide RAL# or Make-to-Match Color Chip

#### **INHIBITOR FINISH**

+NAT = Epoxy Coating for Chlorine Environments

#### **TOP & BOTTOM LENSING**

Note: You must select both a top & bottom lensing selection 6

CT = Clear Top Lens

**CB** = Clear Bottom Lens

CTB = Clear Top & Bottom Lens

**OT** = Open Top (No Lensing)

**OB** = Open Bottom (No Lensing) OTB = Open Top & Bottom (No Lensing)

**OQT** = Opaque Top (No Up Light)

TT = Translucent Top Lens

TB = Translucent Bottom Lens

TTB = Translucent Top & Bottom Lens

#### **CONTROL OPTIONS**

Note: 0-10V 100%-30% is Standard

D7A = 0-10VDC LED Dimming Driver (100-10%)

**D7B** = 0-10VDC LED Dimming Driver (100-1%)

#### MISC OPTIONS

FUS = Single Fusing

- **4** See Mounting Options on Page 2.
- See Control Scenarios on Page 2.
- **6** Both top and bottom lensing options *must* be chosen. See full details on Page 3



# **Galileo Family Comet Pendant Series**

Indoor

We reserve the right to revise the design or components of any product without notice.							

CATALOG #	TYPE
PROJECT/LOCATION	
APPROVED BY	

**MOUNTING OPTIONS.** 

**ST24** - Static Canopy (Not to be used on Sloped Ceiling)



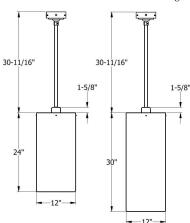


**SW24 -** Swivel Canopy

(RMB) MOUNTING \_



Dimensions Shown for 24" Stem Length



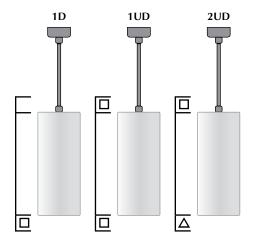
### **CONTROL SCENARIOS** .

□ = Circuit #1

Examples: 1D = Downlight Only

 $\Delta$  = Circuit #2

1UD = Uplight / Downlight - Single Control 2UD = Uplight / Downlight - Separate Control





# **Galileo Family Comet Pendant Series** *Indoor*

We reserve the right to revise	the design or components o	of any product without notice
--------------------------------	----------------------------	-------------------------------

CATALOG #	TYPE
PROJECT/LOCATION	
APPROVED BY	

TOP & BOTTOM LENSING (Required) .

**Open Top (OT) and/or Open Bottom (OB)** (Not available for Damp or Wet Installations)



Clear Top (CT) and/or Clear Bottom (CB)



Translucent Top (TT) and/or Translucent Bottom (TB)



Opaque Top (OQT)



