Avian

Architectural Wall Sconce Luminaire Sleek Modern Design / Indirect Illumination Indoor / Outdoor Locations

| We reserve the right to re | vise the design or components of any product without notic | e. |
|----------------------------|--|----|
| | | |

| CATALOG # | TYPE |
|------------------|------|
| PROJECT/LOCATION | |
| APPROVED BY | |

SPECIFICATIONS -

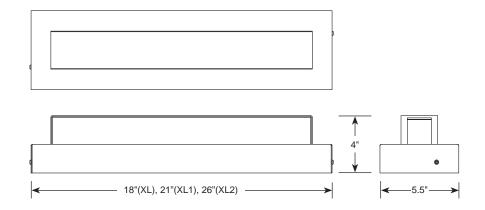
- DIFFUSER White translucent, non-yellowing 100% virgin acrylic.
- DRIVER Universal Volt (120-277v) electronic driver with 0-10V dimming.
- FINISH Textured Polyester Powdercoat Finish.
- HOUSING Aluminum Housing.
- LIGHT ENGINE Energy efficient LED.
- MOUNTING Use (4) or (6) 5/16" diameter holes for 1/4" diameter bolts for outdoor or indoor. 7/8" KO in Center for Wire Access.
- OPERATIONAL AMBIENT TEMP -20°C to 40°C | -4°F to 122°F
- COMPLIANCE Built to comply with U.S. and Canadian safety standards. Complies with the Buy America Act (BA), Buy American Act (BAA). Suitable for Wet Locations.
- WARRANTY— 5-Year Limited Warranty.

ORDERING INFO -

| Serie | s Size Watta | ge CCT CRI | Voltage | Finish | Options |
|--|----------------------------|------------------------------------|----------------|--------------------------|---|
| ORDERING GUIDE: | | | | | |
| <u>SERIES</u> | COLOR | <u> TEMPERATURE (CCT)</u> | | FINISH | |
| AV = Avian Series | |)K range LED)0K range LED | | BK = Black BZ = Bronz | |
| <u>SIZE</u> | 4K = ±400 |)K range LED)K range LED | | PNA = Pair SGR = Silv | nted Natural Aluminum er Gray |
| XL = 18" Height x 5.5" Width x 4" Depth | | 0 | | WH = Wh | ite Finish |
| XL1 = 21" Height x 5.5" Width x 4" Depth | | RENDERING INDEX (CRI) | | | |
| XL2 = 26" Height x 5.5" Width x 4" Depth | |) Color Rendering Index (STAND | | PREMIU | M UPCHARGE FINISH |
| | 90CRI = 90 |) Color Rendering Index (Not Ava | ilable for 5K) | | om Color (Visit www.ralcolor.com) |
| WATTAGE | | _ | | — Pi | rovide RAL# or Make-to-Match Color Chip |
| Refer to Below Chart for Size / Wattage Co | ompatibility <u>VOLTAG</u> | E | | DIAAAAIN | |
| LED(xx) = LED (xx = Wattage, ex: LED15) | UNV = Un | iversal Volt (120-277v) Electronic | Driver | Note: 0-10 | <u>NG OPTIONS</u> IV 100%-30% is Standard |
| | | | | | 0VDC LED Dimming Driver (100-10%) 0VDC LED Dimming Driver (100-1%) |

| SIZE | XL | XL1 | XL2 | |
|----------|----------------------------|----------------------------|----------------------------|--|
| Wattages | 15W Max (In 5W Increments) | 20W Max (In 5W Increments) | 25W Max (In 5W Increments) | |

DIMENSIONS -







Avian

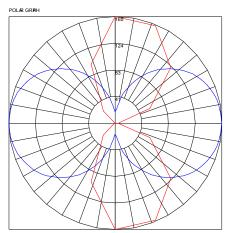
We reserve the right to revise the design or components of any product without notice.

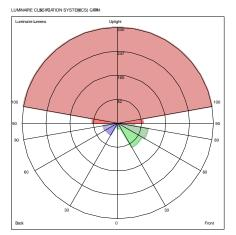
Architectural Wall Sconce Luminaire Sleek Modern Design / Indirect Illumination Indoor / Outdoor Locations

| CATALOG # | TYPE |
|------------------|------|
| PROJECT/LOCATION | |
| APPROVED BY | |

PHOTOMETRIC DATA _

| Test #: 104574085CHI-004 Test Catalogue #: AV-XL1-LED20-3K | | | | | D-3K-90CRI-UN | V-BK Test Date: | 10/11/2021 | |
|--|----------------|---------------|---------------|---------------|---------------|-------------------|------------|------------|
| Lamp Output | Lumen Efficacy | Input Voltage | Input Current | Input Wattage | Power Factor | Distribution Type | Color Temp | BUG Rating |
| 832.9 Lumens | 42.0 LPW | 120.05V | 166.2mA | 19.83W | 0.994 | Type IV | 3000K | B0-U3-G1 |





| LCS Summary | | | | |
|---------------------------|--------|--|--|--|
| Zone | Lumens | | | |
| Forward Low (0-30) | 19.4 | | | |
| Forward Medium (30-60) | 96.7 | | | |
| Forward High (60-80) | 106.0 | | | |
| Forward Very High (80-90) | 58.3 | | | |
| Back Low (0-30) | 11.3 | | | |
| Back Medium (30-60) | 46.2 | | | |
| Back High (60-80) | 50.1 | | | |
| Back Very High (80-90) | 28.3 | | | |
| Up Low (90-100) | 86.7 | | | |
| Up High (100-180) | 329.7 | | | |

